

Improving Accuracy & Consistency of Pricing Methodology for Customised Prostheses & Orthoses

Tan Tock Seng Hospital Lai Shi Eu Michelle, Khalid Anuar





BACKGROUND

The Prosthetics and Orthotics (P&O) department at Tan Tock Seng Hospital's (TTSH) Foot Care & Limb Design Centre provides an extensive variety of customised prostheses and orthoses. These prostheses/orthoses can be costly, ranging from a few hundred dollars to more than \$50,000.

Prosthetists/Orthotists (P&Os) are required to provide simple financial counselling to patients during consultation before the start of fabrication and collection of payment.

Due to the complicated nature of highly customizable products, the P&Os' main challenge lies in estimating the exact amount of manpower time or componentry required in the course of fabrication.

The aim of this project is to improve the accuracy and consistency of pricing methodology among all P&Os.

% of Prosthetist/Orthotist Providing Accurate Billing & Pricing Information

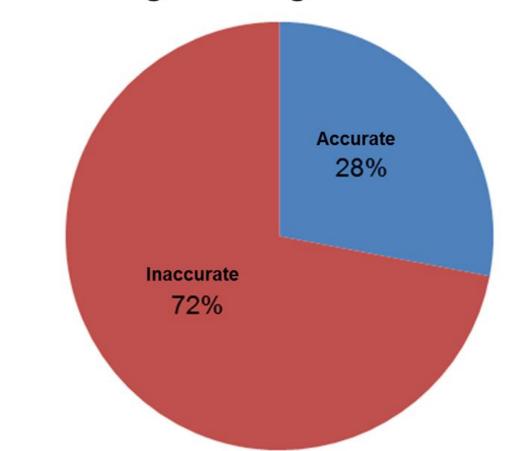



Figure 1: Percentage of Prosthetists/Orthotists Providing Accurate Billing & Pricing Information (Pre-intervention)

METHODOLOGY



Baseline survey was first conducted to investigate the level of accuracy, competency and understanding of pricing information among the P&Os



Recognizing that there was no existing methodology, workflow or guidelines in place, a Plan-Do-Check-Act (PDCA) approach was used.

INTERVENTION



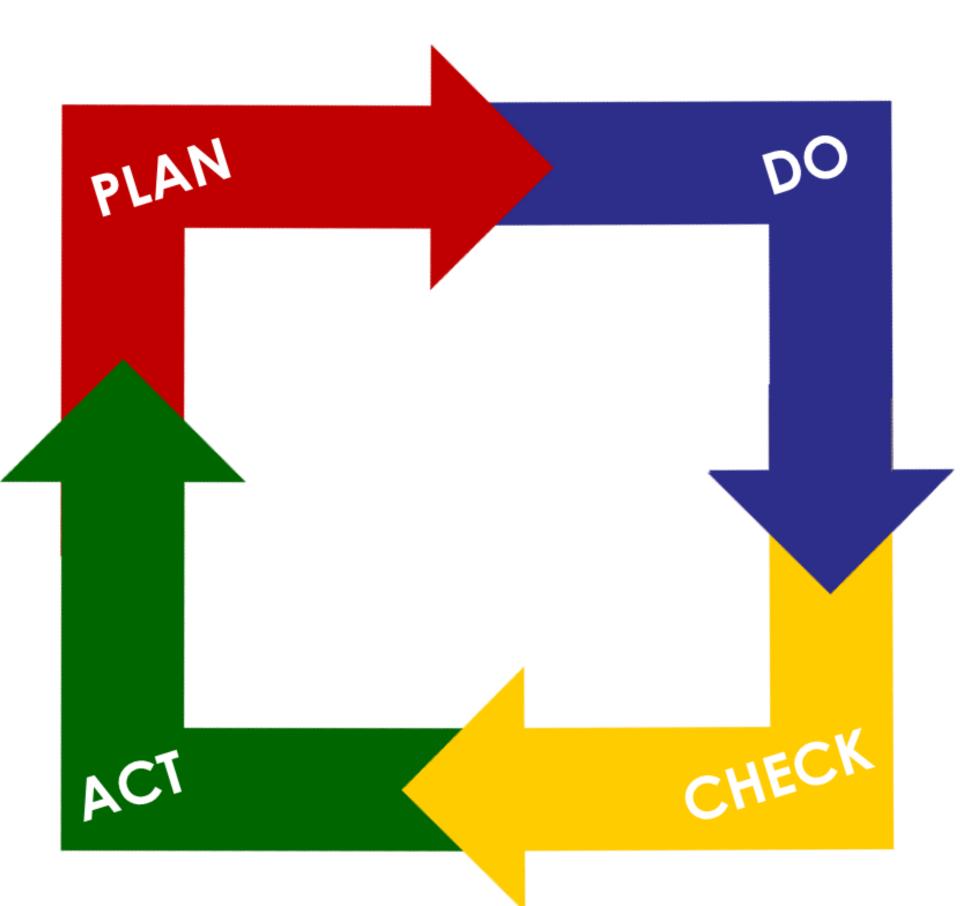
PLAN

- 1. Aim: To improve accuracy and consistency of pricing methodology.
- 2. Process: Conduct baseline survey to understand level of accuracy, competency & understand of staff.



ACT

1. Scope and content of the P&OBG was expanded and improved to eliminate gaps identified during the 'CHECK' phase.





- 1. Creation of the 'Prosthetics & Orthotics Billing Guidelines' (P&OBG).
 - A billing framework that provides essential costing, billing and pricing information and procedures.
- 2. Grouping of various customised procedure into common tracks to standardize the costing methodology.



CHECK

1. A first review was conducted six-month post intervention to measure the impact of the P&OBG.

RESULTS

Following a six-month user evaluation period, a first review was conducted to measure the impact of the P&OBG.

With only a slight 18% improvement, existing gaps were identified and eliminated through improving and expanding the scope and content of the P&OBG.

A second six-month review indicated that 97.5% of the P&Os are able to provide accurate pricing information to patients, a 69.5% improvement from the initial baseline survey results.

% of Prosthetist/Orthotist Providing Accurate Billing & Pricing Information 2nd Review 97.5% Scope & content of P&OBG improved & expanded 46% Baseline Survey 28% Oct-14 Nov-14 Dec-14 Jan-15 Feb-15 Mar-15 Apr-15 May-15 Jun-15 Jul-15 Aug-15 Sep-15 Oct-15 % of Accurate Information Provided by P&O

Figure 2: Percentage of Prosthetists/Orthotists Providing Accurate Billing & Pricing Information (Post-intervention)

CONCLUSION

With standardised methodology for cost formulation and a common information database provided through the P&OBG, patients can be assured with consistent, fair and appropriate charges for all customized prostheses/orthoses.

Positive results from this project may be spread to other work areas which require a large degree of standardization within a seemingly unpredictable process.